


| Poles | 3 |
|------------------------------|----|
| Pole Foundations & Forms | 8 |
| Pole Accessories | 10 |
| Outdoor Building Mounts | 15 |
| Outdoor Mounting Accessories | 19 |
| Keypad & Reader Pedestals | 26 |
| LED Lighting | 29 |
| Indoor Mounting | 32 |







SteadyMax - 16 ft.

SP-SM16

16 ft. Round Non-Tapered SteadyMax - These engineered camera poles have a Factory-Installed Vibration Suppression System that consists of two different frequency dampeners that quell high and low frequency vibrations and oscillations that may occur during the life of the pole. Strong Pole Anchor Basket, template & nuts and washers, nut covers and hand-hole covers are included with each pole.



SteadyMax - 20 ft.

SP-SM20

20' Round Tapered SteadyMax - These engineered camera poles have a Factory-Installed Vibration Suppression System that consists of two different frequency dampeners that quell high and low frequency vibrations and oscillations that may occur during the life of the pole. Strong Pole Anchor Basket, template & nuts and washers, nut covers and hand-hole covers are included with each pole.



SteadyMax - 25 ft.

SP-SM25

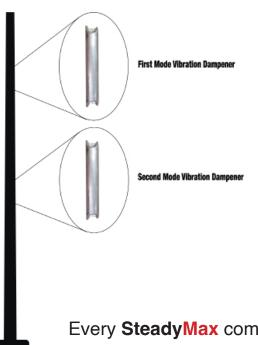
25' Round Tapered SteadyMax - These engineered camera poles have a Factory-Installed Vibration Suppression System that consists of two different frequency dampenes that quell high and low frequency vibrations and oscillations that may occur during the life of the pole. Strong Pole Anchor Basket, template & nuts and washers, nut covers and hand-hole covers are included with each pole.

SP-SM12FL



SteadyMax-FL - 12 ft.

12' Round SteadyMax Pole specially created to withstand 195mph FL winds. These engineered camera poles have a Factory-Installed Vibration Suppression System that consists of two different frequency dampeners that quell high and low frequency vibrations and oscillations that may occur during the life of the pole. Strong Pole Anchor Basket, template & nuts and washers, nut covers and hand-hole covers are included with each pole.



Every **SteadyMax** comes with a factory installed **Vibration Suppression System** that actively fights against first and second move vibrations and shake do to wind and site frequency and resonance.




Extra Hand Hole Add-On

SP-SMXH

Add an extra hand hole to any 16, 20, or 25 ft SteadyMax Pole







4" Square Pole - 5 ft

SP-5

5' Strong Pole with Fixed Base - Built out of a special Aerospace Aluminum, these 4' Security Camera Poles are designed to reduce the amount of movement and shake commonly found with many light poles. Using Strong Poles solves a whole host of problems with using existing light poles and hose clamps for your security cameras, sensors and detectors.



4" Square Pole - 8 ft

SP-8

8' Strong Pole with Fixed Base - Built out of a special Aerospace Aluminum, these 4' Security Camera Poles are designed to reduce the amount of movement and shake commonly found with many light poles. Using Strong Poles solves a whole host of problems with using existing light poles and hose clamps for your security cameras, sensors and detectors.



4" Square Pole - 12 ft

SP-12

12' Strong Pole with Fixed Base - Built out of a special Aerospace Aluminum, these 4' Security Camera Poles are designed to reduce the amount of movement and shake commonly found with many light poles. Using Strong Poles solves a whole host of problems with using existing light poles and hose clamps for your security cameras, sensors and detectors.



The advantages of aluminum poles make them the perfect option for direct buried applications.

With a record of successful installations throughout the country, Strong Poles Aluminum Direct Buried Poles provide industry professionals with significant overall job savings.

Strong Poles Aluminum Direct Buried Poles are the perfect solution to the high maintenance alternative of composite poles.





8 ft - SP-DB8

11ft - SP-DB11

16 ft - SP-DB16

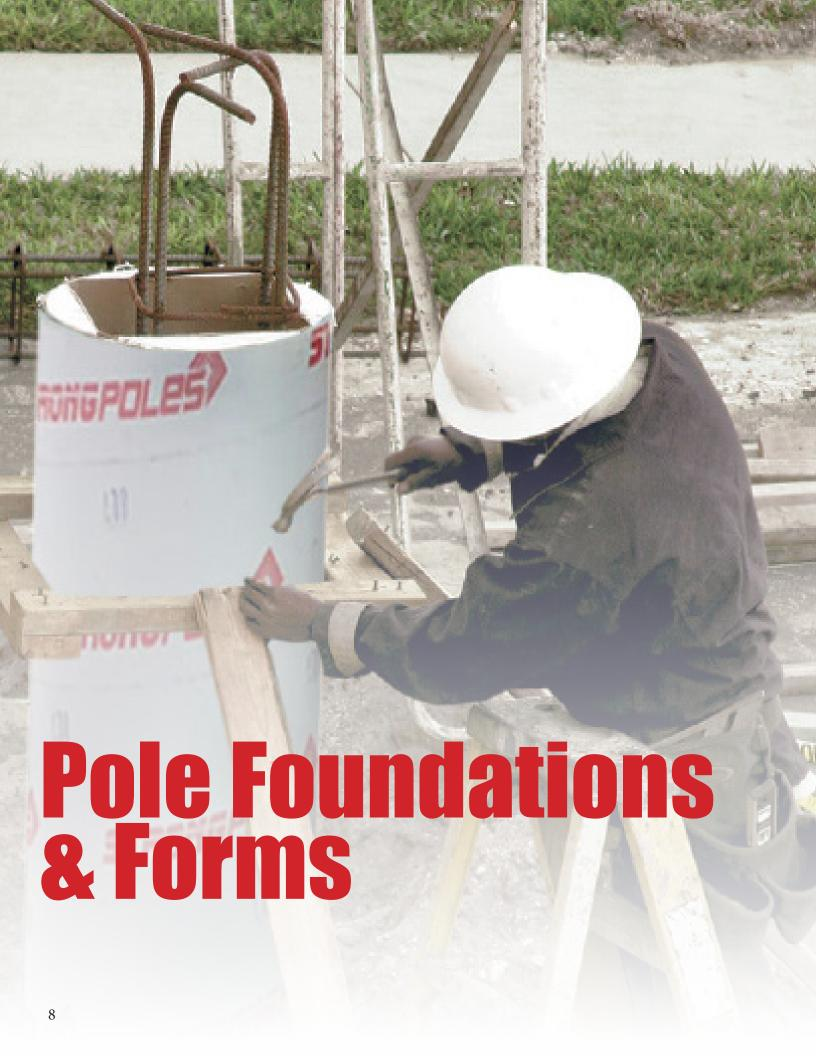
20 ft - SP-DB20

25' - SP-DB25

8 ft - SP-4-DB8

11ft - SP-4-DB11

16 ft - SP-4-DB16





StrongForms

Diameter/Height: SKU:

| 18" / 5' | StrongForms-18-5 | | | |
|----------|------------------|--|--|--|
| 24" / 5' | StrongForms-24-5 | | | |
| 30"/6' | StrongForms-30-6 | | | |



Anchor Basket

SP-AB SP-AB-TOB

4" Square Pole Anchor Baskets w/ 5/8" NC / Studs / wooden template MUST SPECIFY WHICH BASE IT'S FOR REGULAR OR TILT OVER BASE

MSRP: \$130.00



4" Tilt Over Base

SP-TOB

Upgraded option for the 4" Square Camera Poles to allow the pole to be tilted over for easy access to the top of the pole.



Light Pole Foundation Adapter

SP-LPA

Upgraded option for the 4" Square Camera Poles to allow the pole to be tilted over for easy access to the top of the pole.



Light Pole Adapter Hardware

SP-LPAH

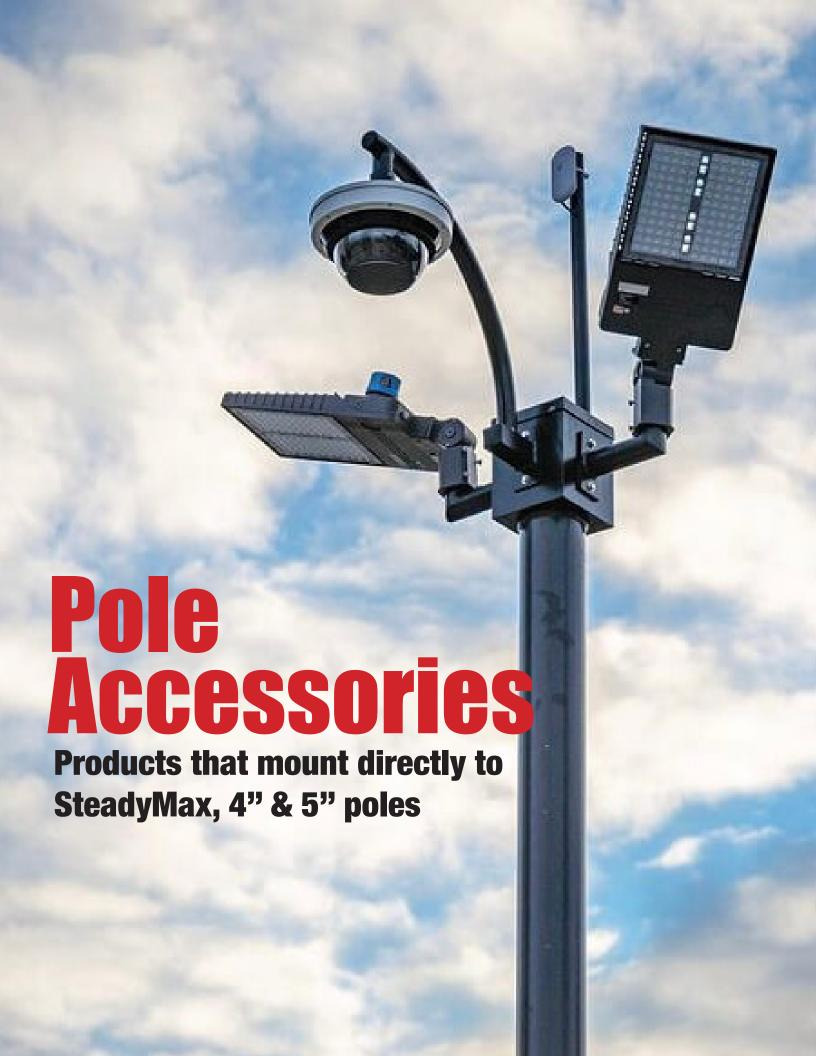
Add an extra hand hole to any 16, 20, or 25 ft SteadyMax Pole



Leveling Shims

SP-LEVEL-001

3-1/8" W x 3-1/2" L x 1/16" H Leveling Shims



Fence Guard SP-SMFG



Extending around 32" from the pole, the Fence Guard is designed to be attached to round poles and aid camera analytics down fence or property lines. Tt can accommodate - two cameras (domes or bullets) and a PTZ on the 1.5" threaded connector. U-bolts provided with order.

Fence Guard with Flat Mount SP-SMFG-FM

Fence Guard with Corner Mount SP-SMFG-CM

Reacher - Pole Mount

SP-SMREACH



5 ft Reacher Mount is designed to be attached to round poles and reach out over a property line or fence. It can accommodate a PTZ on the 1.5" threaded connector. Other camera types can be used with the use of additional mounting accessories. U-bolts provided with order. Flat and corner mounting options are available (see page 16).

Reacher with Flat Mount SP-SMREACH-FM Reacher with Corner Mount SP-SMREACH-CM



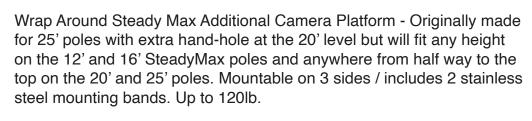
Birdhouse SP-PTZEM

The Birdhouse is an8x8x10 mounting platform (8x8x8 actual mounting space) designed to be affixed to the top of any SteadyMax, 4" Square Camera Poles, or 5" Direct Bury (with adapter) allowing you to attach equipment to all four sides.



Wrap Around Mount

SP-SMWrap



Wrap Around w/ RR Mount

Side Mount PTZ Platform for top mount PTZs Plus SMWrap



Birdhouse w/ RR Mount

SP-RRMountBH

Platform for top mount PTZs Plus PTZEM



Fly-Over SP-PTM



The Fly-Over was designed to provide a wider field of view for PTZ cameras that hang from the 1.5" treaded connector. There are may ways you can use this mount from PTZs to panoramic cameras. *Standard Side Mounting Plate



Fly-Out SP-PTMRFO

Like the Fly-Over the Fly-Out provides you with a wider field of view with the added functionality of mounting it directly to a wall using the available wall mount (see page 16). The Fly-Out has a 1.5" threaded connector.

*Standard Side Mounting Plate

6x6 Junction Box



Designed to be mounted on top of a pole; each 4x6 face of the 6x6 Junction Box can be mounted to.

HD Square Pole Top Pedestal

SP-TMSQHD



Heavy Duty Top Mount Square Pedestal Mount

Twin HD Square Pole Top Ped-

SP-TwinTMSQ

Twin Top Mount Square Pedestal Mount



Birdhouse with Antenna Mast



Fence Guard



Pole Top Antenna Mast

Measuring 39" high, the Pole Top Antenna Mast provides ample reach and space for mounting wireless antennas or other security equipment on top of your pole.

Pole Top Mounting Pedestal

SP-TenMountPed



The 4x4x7.5 inch mounting pedestal provides an excellent mounting platform for Fly-Outs, Fly-Overs (see page 12) or any of our mounting accessories with our *Standard Side Mounting Plate* Configuration like the Tenon Mounts on page 25.





Reacher - Corner Mount



5' Corner Mount Reacher is designed to be attached to exterior corners of buildings. It can accommodate a PTZ on the 1.5" threaded connector. Other camera types can be used with the use of additional mounting accessories. Pole mounting options are available (see page 11).

Reacher - Flat Mount

SP-SMREACHFM



5' Flat Mount Reacher is designed to be attached to exterior of buildings. It can accommodate a PTZ on the 1.5" threaded connector. Other camera types can be used with the use of additional mounting accessories. Pole mounting options are available (see page 11).

Fly-Out Wall Mount

SP-PTMRFOWM



Fly-Out Wall Mount is a simple yet powerful little device that allows you to attach one of our Fly-Outs (see below and on page 12) to a wall.



Fly-Out SP-PTMRFO

Like the Fly-Over the Fly-Out provides you with a wider field of view with the added functionality of mounting it directly to a wall using the available wall mount (see above). The Fly-Out has a 1.5" threaded connector.

*Standard Side Mounting Plate



Surface Mount Pole

SP-SMP15 SP-SMP30 SP-CRPM48

Built with the same square aluminum stock as our 4" Square Camera Poles these 15", 30", and 48" Surface Mount Pole are perfect for adding security mounting options to nearly any surface.

48" Surface Mount Pole is available in hammered black only.



Parapet Mount

SP-Parapet

This sturdy Parapet Mount attaches to a Parapet Wall and can be rotated 360 degrees to accommodate any mounting angle. The 1.5" threaded connection is perfect attaching a PTZ and the "Back Flip" design makes mounting and adjusting cameras a breeze! For added ability see the PTZ extensions and adapters on page 24 and 25.



HD Parapet Mount

SP-ParapetHD

The Heavy Duty Parapet Wall Camera Mount is perfect for mounting multiple PTZ Cameras and wireless devices to parapet walls. Its sturdy construction is capable of supporting up to 50lbs without significant bending. The 360 degree rotation and "Back Flip" design make this an unbeatable mount.

Can be paired with **Parapet Extension** - SPTPEPMO



4" Square Pole Wall Mount



The 4" Square Wall Mount works with our 5', 8', and 12' 4" Square Camera Poles (see page 6) allowing you to mount them at any height on an exterior building wall.

Corner Mount

SP-CM



3-sided corner mount with top & bottom caps allow you to mount your equipment by drilling holes where you need them.

HD Corner Mount

SP-CM



Our Heavy Duty Corner Mounts are made out of the same extruded aluminum that our 4" Square Camera Poles are made of so you know they are strong. 3 sides are fitted with our *Standard Side Mounting Plate* configuration.







Side Mount Antenna Mast



The Side Mount Mast is constructed with 1-1/2" aluminum tubing and attaches to any of our products with our *Standard Side Mounting Plate* configuration. This 36" high mast is tall enough for the largest antennas. The top end is capped with a weatherproof plastic cap insert.

Fly-Over / Fly-Out Dome Mount

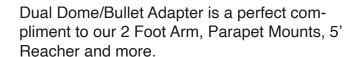
SP-DomeMountFO



This Dome Mount is designed to fit to the 1.5" threaded connection on the Fly-Over & Fly-Out Mounts but could be fitted to any of our accessories with the same 1.5" NPT fitting.

Dual Camera Mount

SP-DualParaMount





Dual Camera Mount with PTZ Adapter SP-DualParaMountXN



2 Foot Arm

SP-2FtArmGusset



The 2 Foot Arm is a fantastic utility mount. Perfect for mounting PTZs on the 1.5" threaded connection or other cameras with other available accessories.

Standard Side Mounting Plate

SP-2FTArmGusset-Flourish



Junction Box w/ Side Mounts



4"x4"x7" Junction Box with 3 Standard Side Mounting Plate Configurations

Fly-Out Pedestal

SP-FlyoutPed



7.5" tall piece of 4" SP with mounting holes Square fly-out pedestal Standard Side Mounting Plate configurations

Side Mount Platform

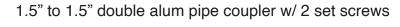
SP-PACM



Pedestal Attached Camera Mount Standard Side Mounting Plate

1.5" Coupler

SP-1.5Coupler





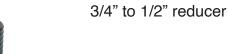
1.5" to .75" Reducer



1.5" to 3/4" reducer

.75" to .5" Reducer

SP-.75reducer



Antenna Mast for Birdhouse

SP-PTZEM-AT

This 39" tall Antenna Mast is designed to be attached to our Birdhouses (see page 11).

Panoramic Camera Mount

SP-PANO



The Panoramic Camera Mount can be attached to any of our mounts with the 1.5" NPT threaded connection.



4x4x3 Nema/UL 6P (IP68) Impact and Sun Resistant Polycarbonate Enclosure

StrongMount-55

StrongMount-55



5x5x3 Nema/UL 6P (IP68) Impact and Sun Resistant Polycarbonate Enclosure

StrongMount-66

StrongMount-66



6x6x3 Nema/UL 6P (IP68) Impact and Sun Resistant Polycarbonate Enclosure

StrongMount-86

StrongMount-86



8x6x3 Nema/UL 6P (IP68) Impact and Sun Resistant Polycarbonate Enclosure

StrongMount-98



9x8x3 Nema/UL 6P (IP68) Impact and Sun Resistant Polycarbonate Enclosure



StrongMount-2016

StrongMount-2016

20x16x8 Nema/UL 6P (IP68) Impact and Sun Resistant Polycarbonate Enclosure

Corner Mount

SP-CM

3-sided corner mount with top & bottom caps



Parapet Extension

SP-TPEPMO

The Parapet Extension provides you with an added 18" of reach and is only available in white only - 1.5" NPT threaded connection.



Can be paired with HD Parapet - SP-ParapetHD



Twin PTZ Adapter



Twin PTZ Adapter 18" long adapter that will connect to any accessory with a 1.5" NPT allowing two PTZs to be attached.



Horizontal Tenon Mount

SP-TenonH

6" Horizontal Tenon that can be mounted directly to the Strong Poles Tenon Mounting Platform. Tenons mounts are all 2 3/8" and any combination of up to four of the horizontal or vertical tenons can be mounted on one Tenon Mounting Pedestal.

Standard Side Mounting Plate



SP-TenonV



4" Vertical Tenon that can be mounted directly to the Strong Poles Tenon Mounting Platform. Tenons mounts are all 2 3/8" and any combination of up to four of the horizontal or vertical tenons can be mounted on one Tenon Mounting Pedestal.

Standard Side Mounting Plate



HD Corner Mount

SP-HDCM



Heavy Duty corner mount with 3 sides fitted with our *Standard Side Mounting Plate configuration*.





HD Architectural Keypad Pedestal

Heavy Duty 48" height with faceplate at 42", made from 4" square aluminum with pyramid cap



Gooseneck Pedestal - 36

Curb Mounted 36" Model made from 1.5" tubing

SP-CMP36



Gooseneck Pedestal - 42

Pad Mounted 42" Model made from 1.5" tubing

SP-PMP42



Gooseneck Pedestal - 48

Pad Mounted 48" Model made from 1.5" tubing

SP-PMP48

Dual Height Pad Mounted Pedestal



For Cars & Big Trucks - made from 3" square with lower face at 42" and upper face at 72"

Touch-less Card Reader Pedestal

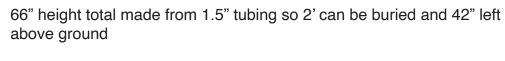
SP-CRPM48



48" height made from 4" square aluminum

Direct-Burial Goose-neck Keypad Pedestal

SP-DBP66









LED Lighting

for parking lots & other outdoor areas



100W - LED Area Light



100W LED lights with Type III lens, 4000 - 5000K Color Temp (Daylight), 2-3/8" Tenon Slip-fit Mounts, Accept any Voltage from 120-277V AC

150W - LED Area Light

SP-X150W



150W LED Light with Type III lens, 4000 - 5000K Color Temp (Daylight), 2-3/8" Tenon Slip-fit Mounts, Accept any Voltage from 120-277V AC

200W - LED Area Light

SP-X200W



200W LED Light with Type III lens, 4000 - 5000K Color Temp (Daylight), 2-3/8" Tenon Slip-fit Mounts, Accept any Voltage from 120-277V AC

250W - LED Area Light

SP-X250W



250W LED Light with Type III lens, 4000 - 5000K Color Temp (Daylight), 2-3/8" Tenon Slip-fit Mounts, Accept any Voltage from 120-277V AC

320W - LED Area Light



320W LED Light with Type III lens, 4000 - 5000K Color Temp (Daylight), 2-3/8" Tenon Slip-fit Mounts, Accept any Voltage from 120-277V AC

LED Area Light Photocell

SP-XPC

Photocell for all SP-X LED lights



| Input voltage | Power | ССТ | Lens | Sensor | Arm |
|---|-------------------------------------|-------------------------------------|------------------------------------|---------------------|---|
| | 320W | 40К | YYY | Z | R |
| Blank AC120-277V/ HL AC120-347V HV 277-480V | 80W 100W 150W 250W 320W | 40K 4000K 50K 5000K 57K 5700K | III Type III V Type V 90 90° | D With N Without | S Slip Fitter Arm E Extruded Arm M Surface mount F Slip Fitter+Extruded Arm |



Beam Clamp with Egyptian Pipe Hanger



Beam Clamp with the "Egyptian" threaded ceiling mount pipe drop adapter

Beam Clamp with Round Pendant Pipe Hanger

IMS-BCPM



Beam Clamp with Round Pendant Pipe Hanger

Pipe Clamp with Egyptian Pipe Hanger

IMS-PCE



Pipe Clamp with the "Egyptian" threaded ceiling mount pipe drop adapter

Round Pendant Pipe Hanger with concrete anchors

IMS-PM



Round Pendant Pipe Hanger w/ concrete anchors



IMS-PD8in

8 inch long 1.5" NPT Threaded Pip Drop with PTZ Collar Can be attached to any of the Egyptian or Round Pendant pipe hangers or any accessory with a 1.5" NPT fitting.



IMS-PD19in

19.5 inch long 1.5" NPT Threaded Pip Drop with PTZ Collar Can be attached to any of the Egyptian or Round Pendant pipe hangers or any accessory with a 1.5" NPT fitting.

4' Pipe Drop

IMS-PD4ft

4' 1.5" NPT Threaded Pip Drop with PTZ Collar Can be attached to any of the Egyptian or Round Pendant pipe hangers or any accessory with a 1.5" NPT fitting.



IMS-PD6ft

6 ft. 1.5" NPT Threaded Pip Drop with PTZ Collar Can be attached to any of the Egyptian or Round Pendant pipe hangers or any accessory with a 1.5" NPT fitting.







8' Pipe Drop

8 ft. 1.5" NPT Threaded Pip Drop with PTZ Collar Can be attached to any of the Egyptian or Round Pendant pipe hangers or any accessory with a 1.5" NPT fitting.



10' Pipe Drop

IMS-PD10ft

10 ft. 1.5" NPT Threaded Pip Drop with PTZ Collar Can be attached to any of the Egyptian or Round Pendant pipe hangers or any accessory with a 1.5" NPT fitting.



IMS Junction Assembly

IMS-J1TFB

4"x4"X7" Junction with Threaded top and solid bottom plate and one 2"x4.5" access / hand hole opening with gasket and cover.



IMS Junction In-Line Assembly

IMS-J2T

4"x4"X7" Junction with Threaded top and Bottom and one 2"x4.5" access / hand hole opening with gasket and cover.

IMS Accessory Platform



4"x4"X7" Accessory Mounting Platform with Threaded top and solid bottom plate.

Standard Side Mounting Plate Configuration on all four sides



IMS In-Line Accessory Platform

IMS-MAP2T

4"x4"X7" Accessory Mounting Platform with Threaded top and bottom plate.

Standard Side Mounting Plate Configuration on all four sides



6x8 Multi-Purpose Box

IMS-MP68

Multi-Purpose 6"x8" double threaded box with 2"x4.5" access hand hole and 3 accessory attachment holes.



8x10 Multi-Purpose Box

IMS-MP810

Multi-Purpose 8"x10" double threaded open box with 4 accessory attachment holes.



StrongMount-44

StrongMount-44



4x4x3 Nema/UL 6P (IP68) Impact and Sun Resistant Polycarbonate Enclosure

StrongMount-55

StrongMount-55



5x5x3 Nema/UL 6P (IP68) Impact and Sun Resistant Polycarbonate Enclosure



6x6x3 Nema/UL 6P (IP68) Impact and Sun Resistant Polycarbonate Enclosure



StrongMount-86

StrongMount-86

8x6x3 Nema/UL 6P (IP68) Impact and Sun Resistant Polycarbonate Enclosure



StrongMount-98

StrongMount-98

9x8x3 Nema/UL 6P (IP68) Impact and Sun Resistant Polycarbonate Enclosure



StrongMount-2016

StrongMount-2016

20x16x8 Nema/UL 6P (IP68) Impact and Sun Resistant Polycarbonate Enclosure



16" long Strong Strut with stainless steel band and end caps

8" StrongStrut - Band Clamp

IMS-8long3/8B



8" long Strong Strut with stainless steel band and end caps

16" StrongStrut - Pipe Clamp

IMS-16long3/8H



16" long Strong Strut with pipe clamp and end caps

8" StrongStrut - Pipe Clamp

IMS-8long3/8H



8" long Strong Strut with pipe clamp and end caps

16" StrongStrut - Z Clamp

16" long Strong Strut with Z clamps and end caps



8" StrongStrut - Z Clamp

IMS-8long3/8BCM

8" long Strong Strut with Z clamps



16" StrongStrut - Egyptian

IMS-16long3/8E

16" long Strong Strut with the "Egyptian" threaded ceiling mount and end caps



8" StrongStrut - Egyptian

IMS-8long3/8E

8" long Strong Strut with Egyptian mount and end caps



2x 16" StrongStrut - Egyptian



Two 16" long Strong Struts with the "Egyptian" threaded ceiling mount and end caps

2x 8" StrongStrut - Egyptian

IMS-8long3/8ED



Two 8" long Strong Struts with the "Egyptian" threaded ceiling mount and end caps

8" CamBlox - Z Clamps

IMS-CBBCMS



8" CamBlox with 14" Strong Strut and Z clamps

12" CamBlox - Z Clamps

IMS-CBBCMD



12" CamBlox with 14" Strong Strut and Z clamps

IMS-CBBCMT





16" CamBlox with 14" Strong Strut and Z clamps

8" CamBlox - Pipe Clamp

IMS-CBPCMS



8" CamBlox with pipe clamp

12" CamBlox - Pipe Clamp

IMS-CBPCMD





16" CamBlox - Pipe clamp

IMS-CBPCMT



16" CamBlox with pipe clamp

8" CamBlox - Pendant

8" CamBlox with pendant mount



12" CamBlox - Pendant

IMS-CBPMD

12" CamBlox with pendant mount



16" CamBlox - Pendant

IMS-CBPMT

16" CamBlox with pendant mount



10' StrongStrut - Short Slots

IMS-SSS

10 ft. stick of 1-5/8" Channel Strong Strut w/ Short Slots



14" StrongStrut - Short Slots



14" piece of 1-5/8" Channel Strong Strut w/ Short Slots

10' StrongStrut - Long Slots

IMS-SSL

10' stick of 1-5/8" Channel Strong Strut w/ Long Slots



16" StrongStrut - Long Slots

IMS-SSL-16

16" piece of 1-5/8" Channel Strong Strut w/ Long Slots

8" StrongStrut - Long Slots

IMS-SSL-8

8" piece of 1-5/8" Channel Strong Strut w/ Long Slots



StongStrut Nut

3/8" Strong Strut nut without spring



StrongStrut Washer

IMS-SS38SqW



Square Strong Strut washer for 3/8" HDW w/Chnl guide

StrongStut Cap

IMS-SSCap



Plastic End Cap for 1-5/8" Strong Strut

StrongStrut Mounting Bolt

IMS-SS38Bolt



3/8" bolt used to mount things to Strong Strut

Worm-gear Mounting Bands

100-200mm stainless steel bands

Threaded Ceiling Mount Adapter

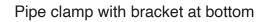
IMS-E



The "Egyptian" threaded ceiling mount adapter with set screws allows you to mount equipment from ceilings using a pipe drop system

Pipe Clamp

IMS-PC





Z Clamp

IMS-Z



Z clamps

CamBlox



CamBlox Single Body (8"x8"x3")

CamBlox IMS-CBD



CamBlox Double Body (8"x12"x3")

IMS-CBT CamBlox



CamBlox Triple Body (8"x16"x3")

CamBlox Cap







IMS-CBS

CamBlox glands



CamBlox glands

CamBlox - StrongStrut Hardware

IMS-CBSSHardware

CamBlox Strong Strut hardware pack



CamBlox - Pipe Clamp Hardware

IMS-CBPCHardware

CamBlox Pipe Clamp hardware pack



Junction Box Body

IMS-J



Junction main body

Modular Accessory Platform



MAP main body

MAP & Junction Box Solid Plate

IMS-JMAPBP

Junction & MAP Full bottom plate with 4 holes



Hand Hole Cover

IMS-JHHC

Junction Hand Hole Cover with 2 screws



MAP & Junction Box Threaded

IMS-JMAPTTP



Junction & MAP Top Plate with 1.5" threaded center hole and 2 set screws

4x4 Gasket



Junction & MAP 4"x4" gasket with 4 corner holes

IMS-JHHG

IMS-JMAPTPG



Hand Hole Gasket

Junction Hand Hole gasket



5/8-11 x 1 Torx Screw

IMS-JMAPTORX



Junction & MAP 5/8-11 X 1 BH TORX SCREW ALLOY STANDARDIZE



IMS-MAPCap



MAP 1.5" cap to cover main holes - Birdhouse plugs

MAP Small Caps



MAP cap for tiny holes on each side

1.5" Coupler

IMS-PTZCollar

1.5" coupler and set screws

Multi-Purpose Hand Hole Gasket

IMS-MP68Gasket



MP68 Hand Hole gasket

Multi-Purpose Hand Hole Cover

IMS-MP68HHC

MP68 Hand Hole Cover with 2 screws



6x8 Multi-Purpose Box Main



MP68 1-1/8" caps to cover main holes

8x10 Birdhouse Main Hole Caps

IMS-MP810Cap



MP810 1.5" cap to cover main holes - Birdhouse plugs

TV Mount

IMS-TVMount





IMS-TVMountBolts

Bolts to attach TV Mount



TV Mount IMS-TV



TV Mount with 8" Pendant Drop and Threaded Collar



Dual TV Mount

IMS-TV2

Two TV Mounts with 8" Pendant Drop and Threaded Collar



Junction Box w/ Side Mounts

IMS-J2TSM

4"x4"x7" Junction Box with 3 Standard Side Mounting options and one 2"x4.5" access / hand hole opening with gasket and cover.



HD Corner Mount

SP-HDCM

Heavy Duty corner mount with 3 sides fitted with our Standard Side Mounting Plate configuration.





Don't Settle for less.

Choose the best.

Home of SteadyMax - The Most Rigid Pole in The World



STEADY LORIGINA POLE
Designed to withstand
195 MPH winds!

Don't Settle for a repurposed light pole. Choose the engineered solution.

StrongPoles.com / 844-669-3537