

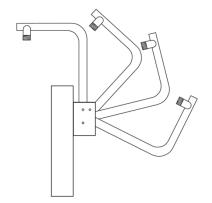
Parapet Wall Camera Mount

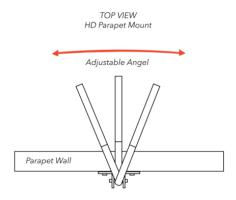
This Parapet Mount is not only useful by itself, but it can also be ordered with a variety of attachments.

What Makes our Parapet Mount Unique?

The industry leading easy access design makes installation, adjustments, cleaning, and maintenance a breeze. This ultrasturdy mount attaches to the interior of a Parapet Wall with the provided anchors and by removing just one bolt the entire unit can fold back allowing easy access to your security cameras and equipment. Our unique design eliminates the need for expensive equipment rentals. No more long man hours and lift rentals!

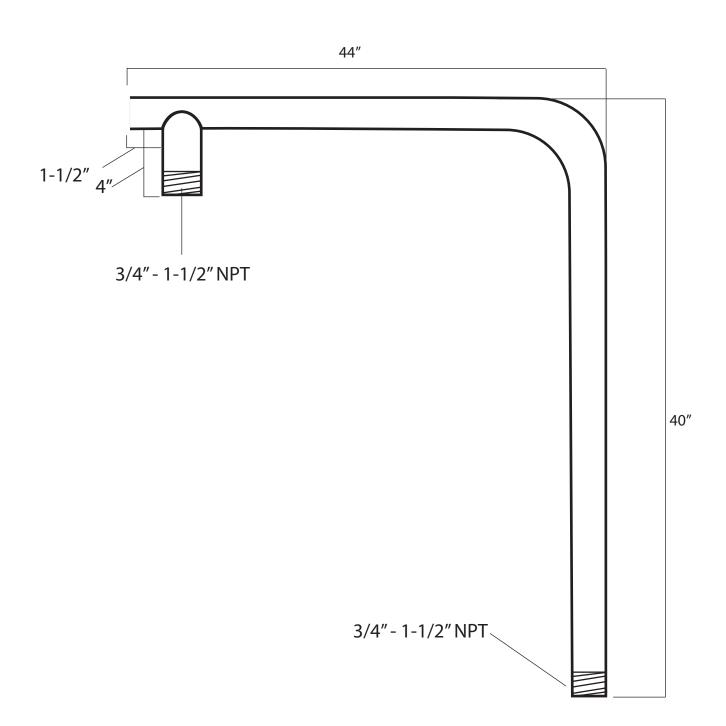
Another feature that makes our Parapet Wall Camera Mount so unique is our multi-position design. We know that sometimes you need a little more reach. That's why we designed our Parapet Mounts with the ability to swing 360 degrees and be locked down at any position. The HD Parapet Mount is constructed from 1-1/2" (1.9 OD) schedule 40 pipe.



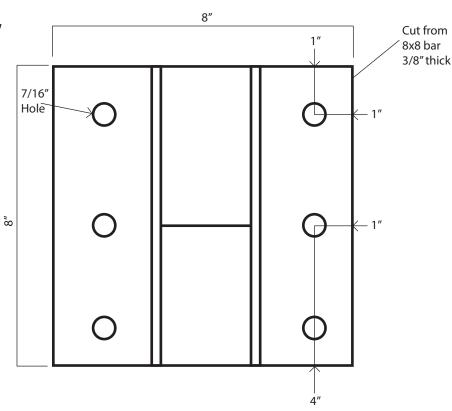




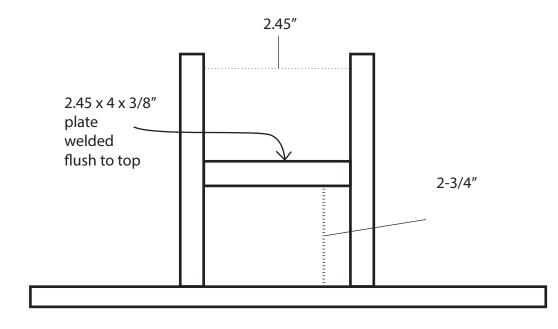
Cut 74" of 1-1/2" Pipe (1.9 OD) - sch. 40

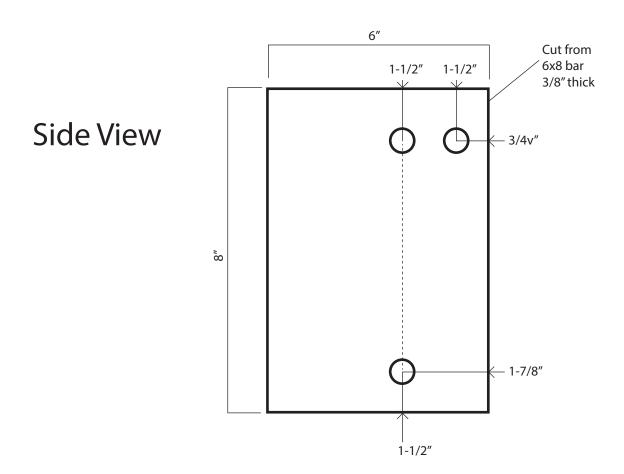



Front View



Top View







Positioning Lock Bolt Hole

Temporary Positioning Bolt